
Chapter I Introduction



KUROSE ROSS

A note on the use of these ppt slides:

We're making these slides freely available to all (faculty, students, readers). They're in PowerPoint form so you see the animations; and can add, modify, and delete slides (including this one) and slide content to suit your needs. They obviously represent a *lot* of work on our part. In return for use, we only ask the following:

- If you use these slides (e.g., in a class) that you mention their source (after all, we'd like people to use our book!)
- If you post any slides on a www site, that you note that they are adapted from (or perhaps identical to) our slides, and note our copyright of this material.

Thanks and enjoy! JFK/KWR

Computer
Networking: A Top
Down Approach
6th edition
Jim Kurose, Keith Ross
Addison-Wesley
March 2012

©All material copyright 1996-2012 J.F Kurose and K.W. Ross, All Rights Reserved

These slides are an adapted version of the original material

Introduction 1-1

Chapter I: introduction

our goal:

- get "feel" and terminology
- more depth, detail later in course
- approach:
 - use Internet as example

overview:

- what's the Internet?
- what's a protocol?
- network edge; hosts, access net, physical media
- network core: packet/circuit switching, Internet structure
- performance: loss, delay, throughput
- protocol layers, service models

Chapter I: roadmap

- I.I what is the Internet?
- 1.2 network edge
 - end systems, access networks, links
- 1.3 network core
 - packet switching, circuit switching, network structure
- 1.4 delay, loss, throughput in networks
- 1.5 protocol layers, service models

What's the Internet: "nuts and bolts" view



- 20
- smartphone

laptop

- millions of connected computing devices:
 - hosts = end systems
 - running network apps

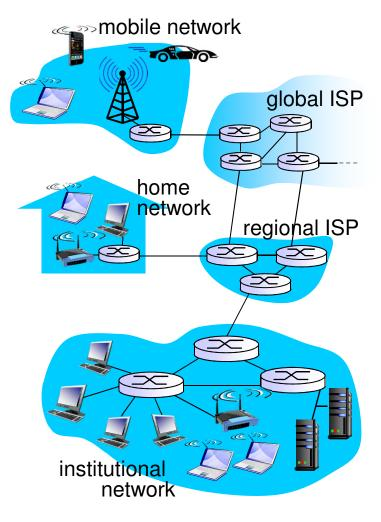




links

- fiber, copper, radio, satellite
- transmission rate: bandwidth

- router
- Packet switches: forward packets (chunks of data)
 - routers and switches



What's the Internet: "nuts and bolts" view



From "Manga Guide to Statistics", Shin Takahashi, 2008


Some statistics:

- More than 2 billions end-users [ITU-T 2011)
- Nearly 40 Exabytes per month [CISCO, 2012]
- Note: I Exabyte = 10 power 18 bytes

"Fun" internet appliances



IP picture frame http://www.ceiva.com/



Web-enabled toaster + weather forecaster



Tweet-a-watt: monitor energy use



Internet refrigerator



Slingbox: watch, control cable TV remotely



Internet phones

"Fun" internet appliances

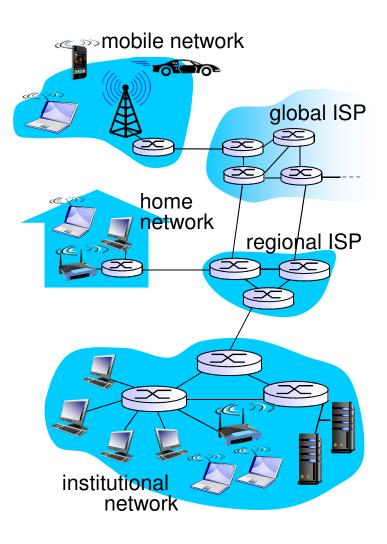


Volunteer opportunities:

- 5 minutes PowerPoint presentation on a fun Internet appliance during next lecture

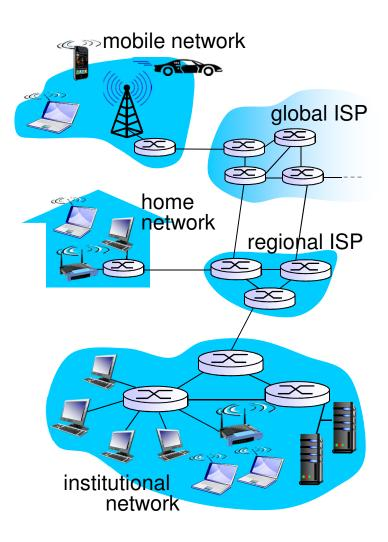
What's the Internet: "nuts and bolts" view

- Internet: "network of networks"
 - Interconnected ISPs
- protocols control sending, receiving of msgs
 - e.g., TCP, IP, HTTP, Skype, 802.11
- ❖ Internet standards
 - RFC: Request for comments
 - IETF: Internet Engineering Task
 Force



What's the Internet: a service view

- Infrastructure that provides services to applications:
 - Web, VoIP, email, games, ecommerce, social nets, ...
- provides programming interface to apps (APIs)
 - hooks that allow sending and receiving app programs to "connect" to Internet
 - provides service options, analogous to postal service



What's the Internet: a service view

- Discussions of some other infrastructure that provides services to applications:
 - Postal service infrastructure
 - Telephony services infrastructure
 - Analogy
 - Examples of applications
 - Examples of API

What's a protocol?

human protocols:

- "what's the time?"
- "I have a question"
- introductions
- ... specific msgs sent
- ... specific actions taken when msgs received, or other events

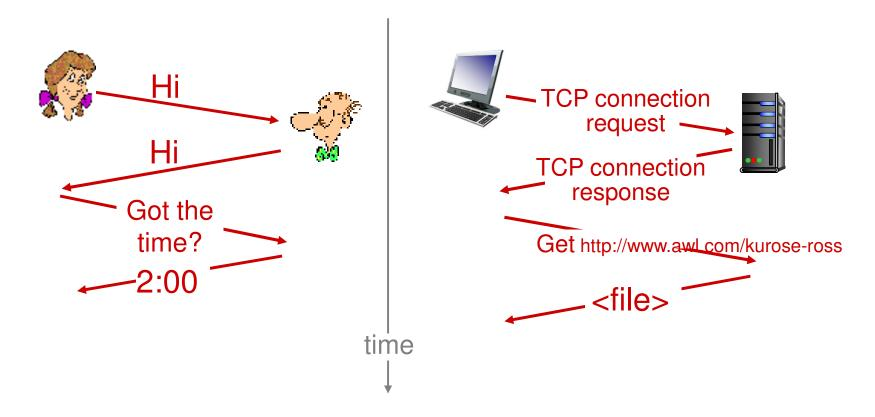
network protocols:

- machines rather than humans
- all communication activity in Internet governed by protocols

protocols define format, order of msgs sent and received among network entities, and actions taken on msg transmission, receipt

What's a protocol?

a human protocol and a computer network protocol:



Q: other human protocols?

What's a protocol?

Other examples of human protocols:

- Classroom
- Others?

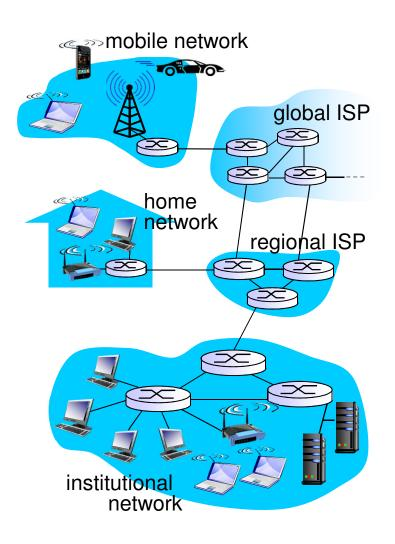
Chapter 1: roadmap

- I.I what is the Internet?
- 1.2 network edge
 - end systems, access networks, links
- 1.3 network core
 - packet switching, circuit switching, network structure
- 1.4 delay, loss, throughput in networks
- 1.5 protocol layers, service models
- 1.6 networks under attack: security
- 1.7 history

A closer look at network structure:

network edge:

- hosts: clients and servers
 - servers often in data centers
- access networks, physical media: wired, wireless communication links
- network core:
 - interconnected routers
 - network of networks



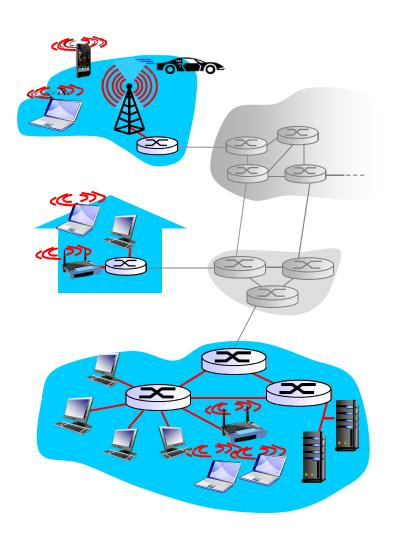
Access networks and physical media

Q: How to connect end systems to edge router?

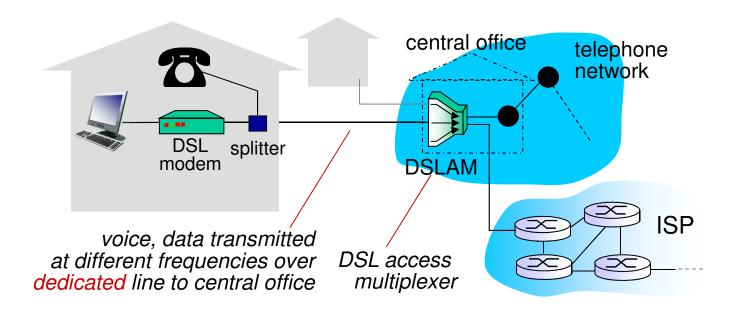
- residential access nets
- institutional access networks (school, company)
- mobile access networks

keep in mind:

- bandwidth (bits per second) of access network?
- shared or dedicated?

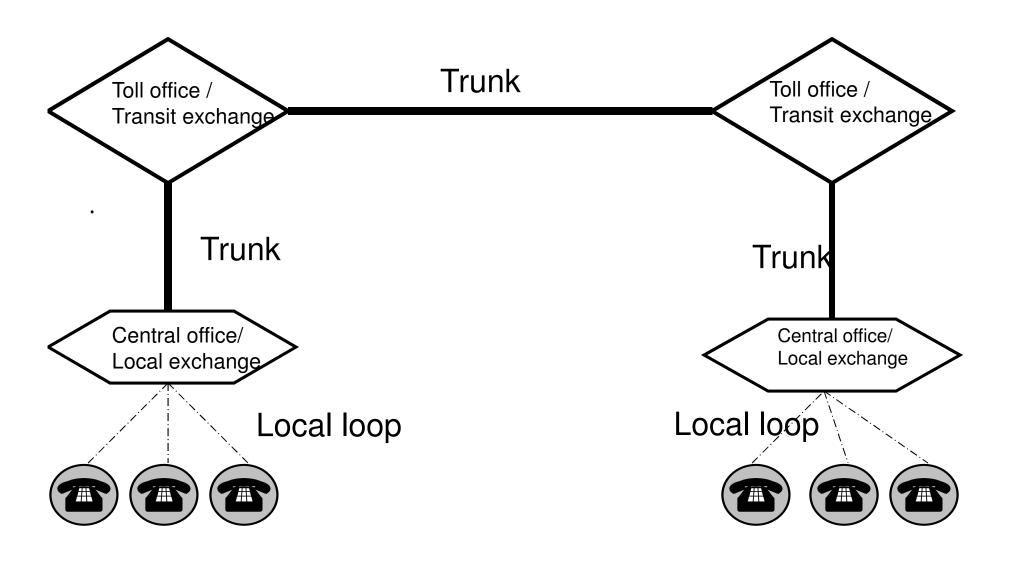


Access net: digital subscriber line (DSL)

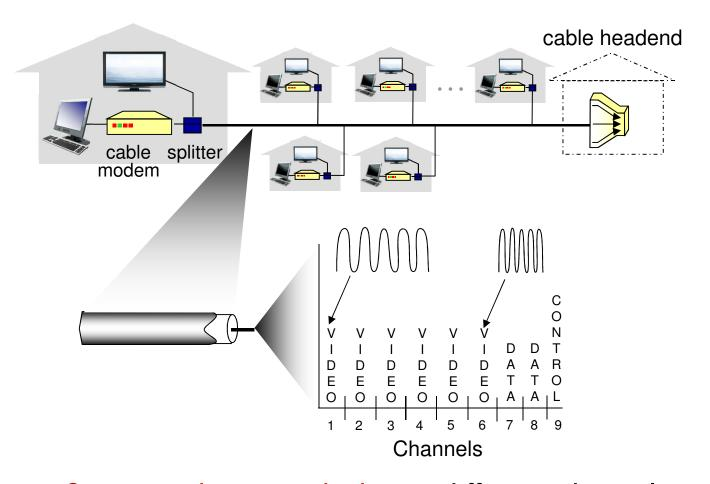


- use existing telephone line to central office DSLAM
 - data over DSL phone line goes to Internet
 - voice over DSL phone line goes to telephone net
- < 2.5 Mbps upstream transmission rate (typically < 1 Mbps)</p>
- < 24 Mbps downstream transmission rate (typically < 10 Mbps)
 </p>

Traditional telephony network

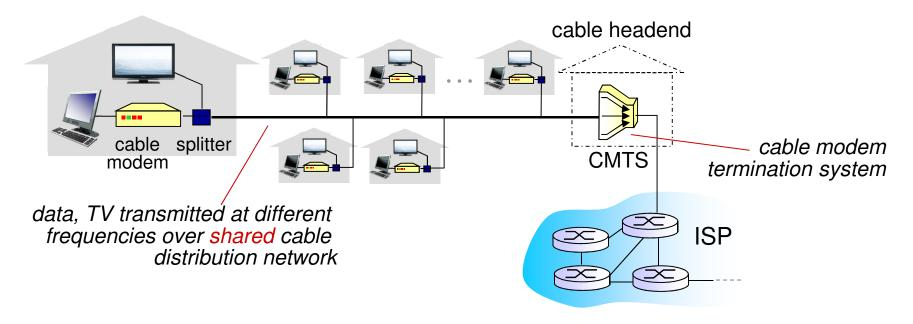


Access net: cable network



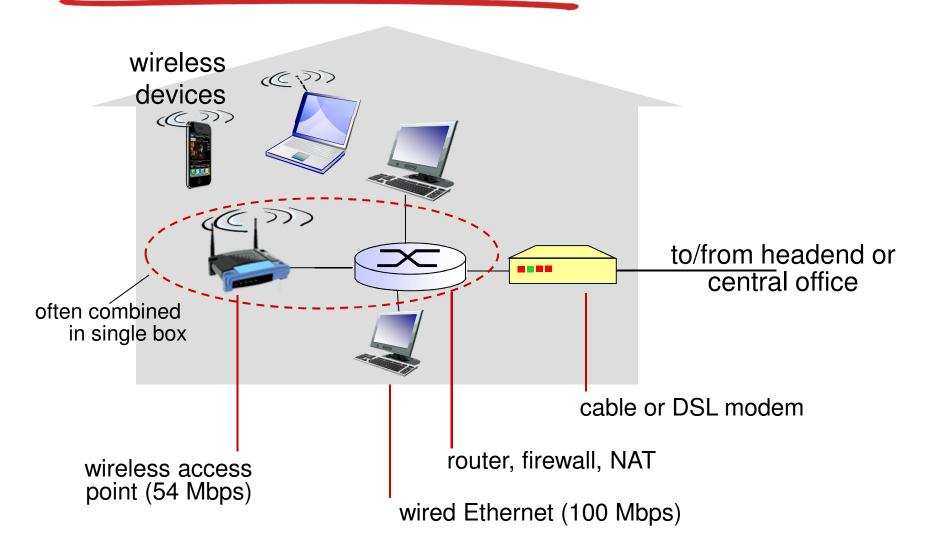
frequency division multiplexing: different channels transmitted in different frequency bands

Access net: cable network

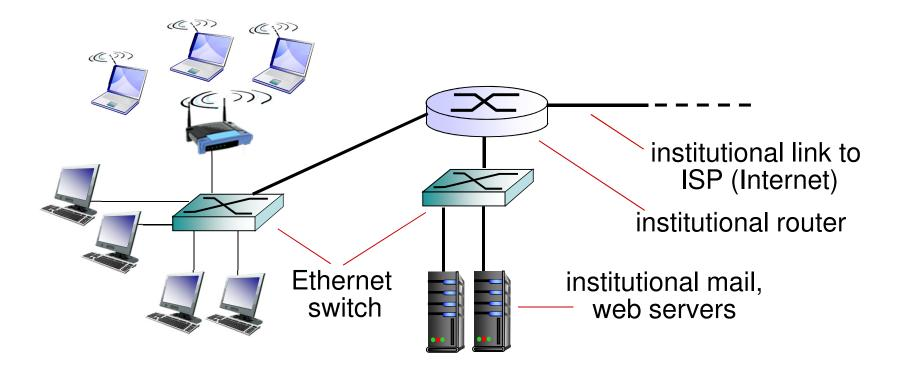


- HFC: hybrid fiber coax
 - asymmetric: up to 30Mbps downstream transmission rate, 2
 Mbps upstream transmission rate
- network of cable, fiber attaches homes to ISP router
 - homes share access network to cable headend
 - unlike DSL, which has dedicated access to central office

Access net: home network



Enterprise access networks (Ethernet)



- * typically used in companies, universities, etc
- 10 Mbps, 100Mbps, 1Gbps, 10Gbps transmission rates
- today, end systems typically connect into Ethernet switch

Wireless access networks

- shared wireless access network connects end system to router
 - via base station aka "access point"

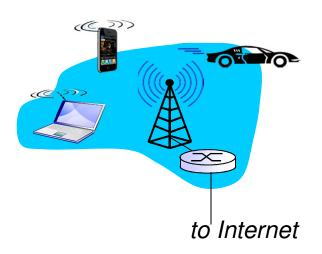
wireless LANs:

- within building (100 ft)
- 802.11b/g (WiFi): 11,54 Mbps transmission rate



wide-area wireless access

- provided by telco (cellular) operator, 10's km
- 3G / 4G:



Cellular network access technologies

3G Technologies

* Wideband CDMA, CDMA 2000

Bandwidth: Single digit Mbits/s (i.e. X Mbits/s)

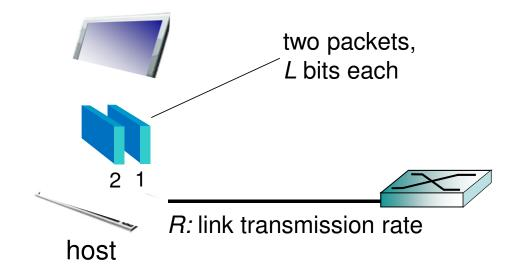
4G Technologies

- * LTE (Long Term Evolution) and Wimax
- Bandwidth: Up to triple digits (i.e. XXX Mbits/s)

Host: sends packets of data

host sending function:

- takes application message
- breaks into smaller chunks, known as packets, of length L bits
- transmits packet into access network at transmission rate R
 - link transmission rate, aka link capacity, aka link bandwidth



transmission delay time needed to transmit
$$L$$
-bit packet into link $= \frac{L \text{ (bits)}}{R \text{ (bits/sec)}}$

Physical media

- bit: propagates between transmitter/receiver pairs
- physical link: what lies between transmitter & receiver
- guided media:
 - signals propagate in solid media: copper, fiber, coax
- unguided media:
 - signals propagate freely, e.g., radio

twisted pair (TP)

- two insulated copper wires
 - Category 5: 100 Mbps, 1 Gpbs Ethernet
 - Category 6: 10Gbps



Physical media: coax, fiber

coaxial cable:

- two concentric copper conductors
- bidirectional
- broadband:
 - multiple channels on cable
 - HFC



fiber optic cable:

- glass fiber carrying light pulses, each pulse a bit
- high-speed operation:
 - high-speed point-to-point transmission (e.g., 10' s-100' s Gpbs transmission rate)
- low error rate:
 - repeaters spaced far apart
 - immune to electromagnetic noise



Physical media: radio

- signal carried in electromagnetic spectrum
- no physical "wire"
- bidirectional
- propagation environment effects:
 - reflection
 - obstruction by objects
 - interference

radio link types:

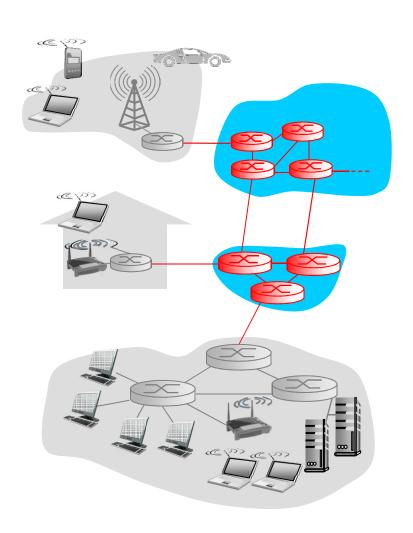
- terrestrial microwave
 - e.g. up to 45 Mbps channels
- LAN (e.g., WiFi)
 - IIMbps, 54 Mbps
- wide-area (e.g., cellular)
 - 3G cellular: ~ few Mbps
 - 4G cellular: Could reach hundreds of Mbps
- satellite
 - Kbps to 45Mbps channel (or multiple smaller channels)
 - 270 msec end-end delay
 - geosynchronous versus low altitude

Chapter 1: roadmap

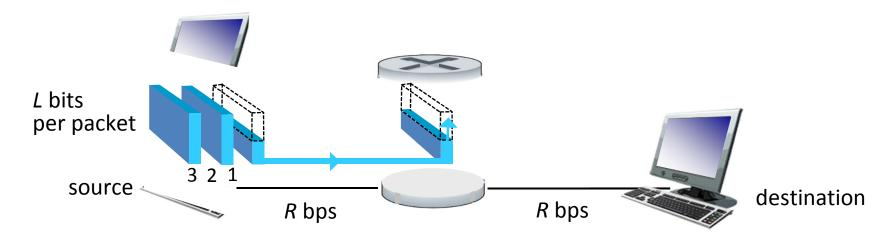
- I.I what is the Internet?
- 1.2 network edge
 - end systems, access networks, links
- 1.3 network core
 - packet switching, circuit switching, network structure
- 1.4 delay, loss, throughput in networks
- 1.5 protocol layers, service models

The network core

- mesh of interconnected routers
- packet-switching: hosts break application-layer messages into packets
 - forward packets from one router to the next, across links on path from source to destination
 - each packet transmitted at full link capacity



Packet-switching: store-and-forward



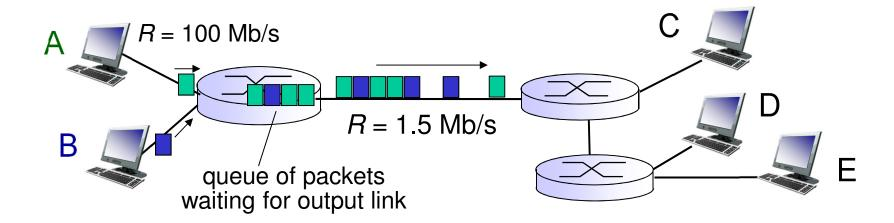
- takes L/R seconds to transmit (push out) L-bit packet into link at R bps
- store and forward: entire packet must arrive at router before it can be transmitted on next link
- end-end delay = 2L/R (assuming zero propagation delay)

one-hop numerical example:

- L = 7.5 Mbits
- R = 1.5 Mbps
- one-hop transmission delay = 5 sec

more on delay shortly ...

Packet Switching: queueing delay, loss



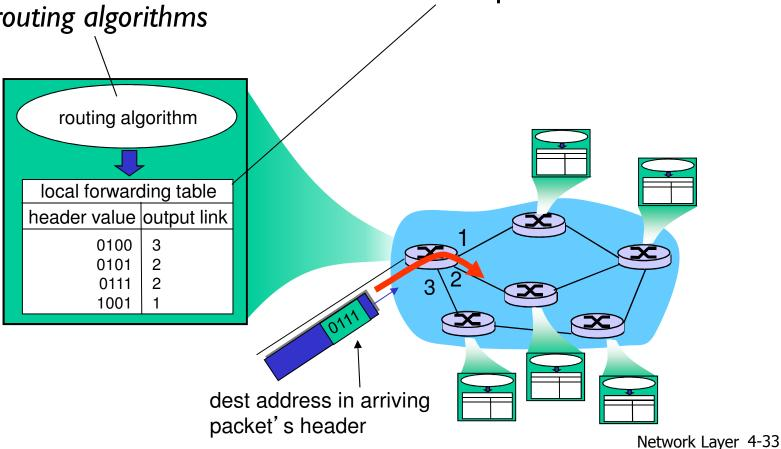
queuing and loss:

- If arrival rate (in bits) to link exceeds transmission rate of link for a period of time:
 - packets will queue, wait to be transmitted on link
 - packets can be dropped (lost) if memory (buffer) fills up

Two key network-core functions

routing: determines source-destination route taken by packets
routing algorithms

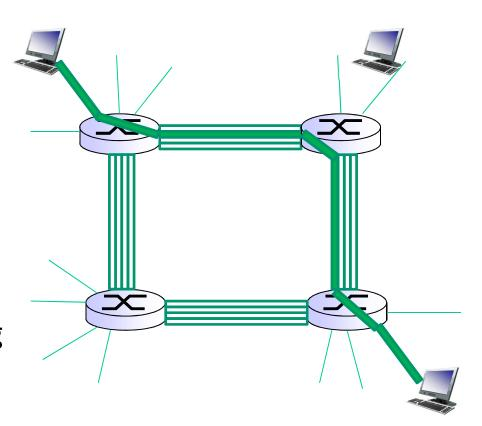
forwarding: move packets from router's input to appropriate router output



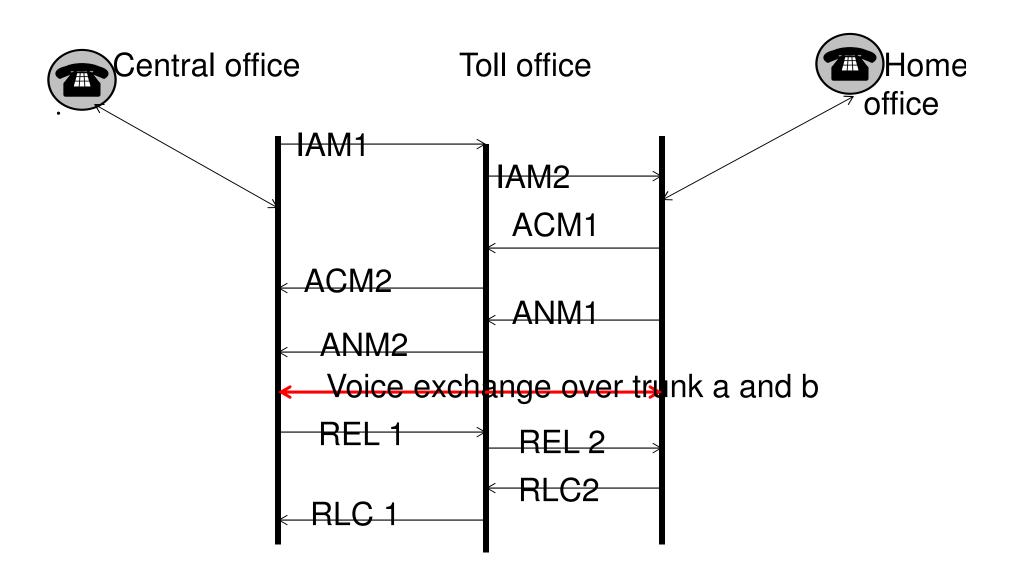
Alternative core: circuit switching

end-end resources allocated to, reserved for "call" between source & dest:

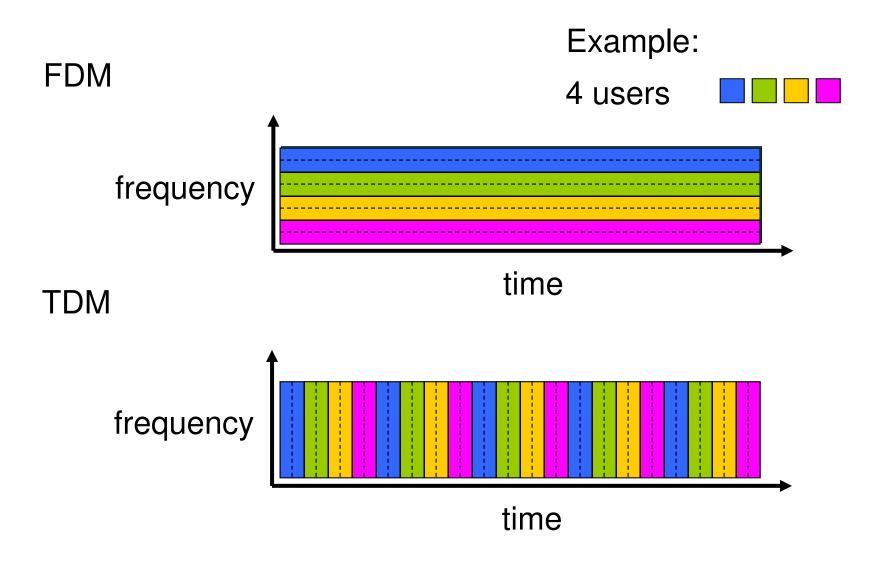
- In diagram, each link has four circuits.
 - call gets 2nd circuit in top link and Ist circuit in right link.
- dedicated resources: no sharing
 - circuit-like (guaranteed) performance
- circuit segment idle if not used by call (no sharing)
- Commonly used in traditional telephone networks



Calls in traditional telephony networks



Circuit switching: FDM versus TDM



Packet switching versus circuit switching

is packet switching a "slam dunk winner?"

- great for bursty data
 - resource sharing
 - simpler, no call setup
- excessive congestion possible: packet delay and loss
 - protocols needed for reliable data transfer, congestion control
- Q: How to provide circuit-like behavior?
 - bandwidth guarantees needed for audio/video apps
 - still an unsolved problem (chapter 7)

Q: human analogies of reserved resources (circuit switching) versus on-demand allocation (packet-switching)?

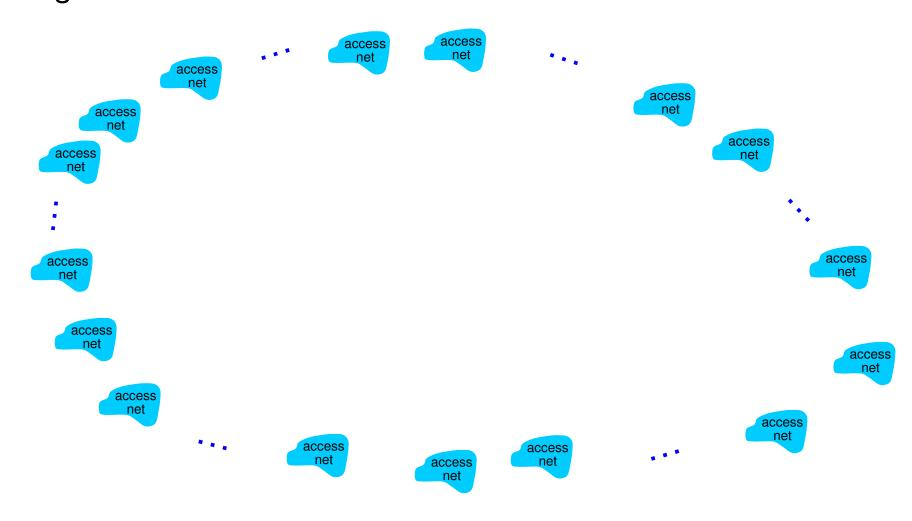
Packet switching versus circuit switching

is packet switching a "slam dunk winner?"

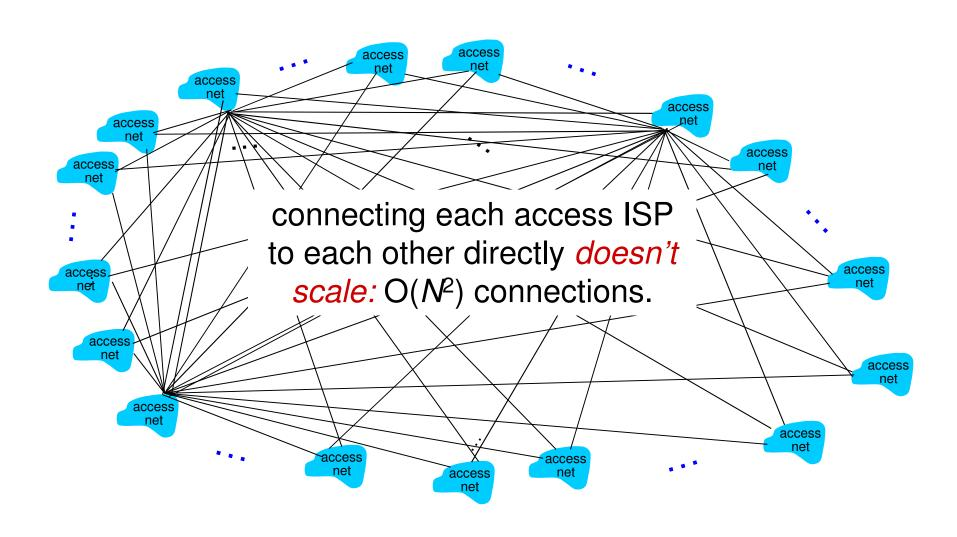
- Human analogies of reserved resources vs. On-demand allocation
 - Examples ???

- End systems connect to Internet via access ISPs (Internet Service Providers)
 - Residential, company and university ISPs
- Access ISPs in turn must be interconnected.
 - So that any two hosts can send packets to each other
- Resulting network of networks is very complex
 - Evolution was driven by economics and national policies
- Let's take a stepwise approach to describe current Internet structure

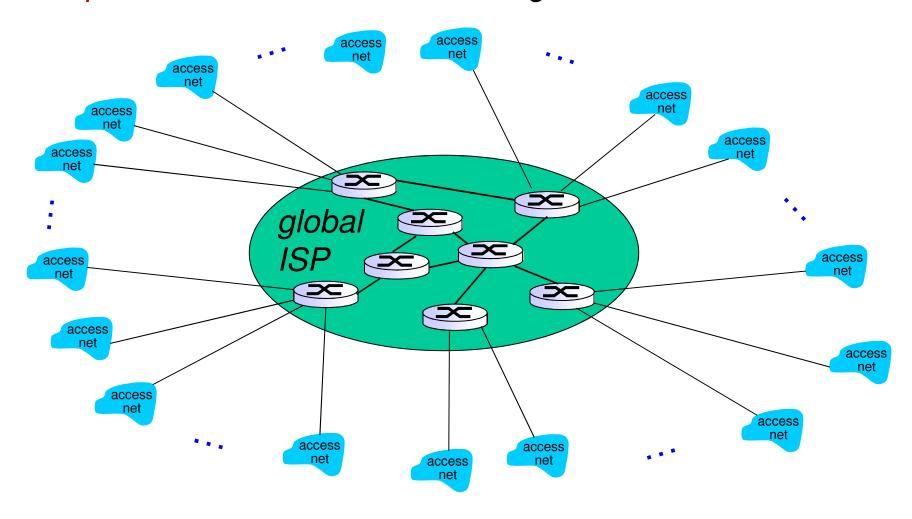
Question: given millions of access ISPs, how to connect them together?



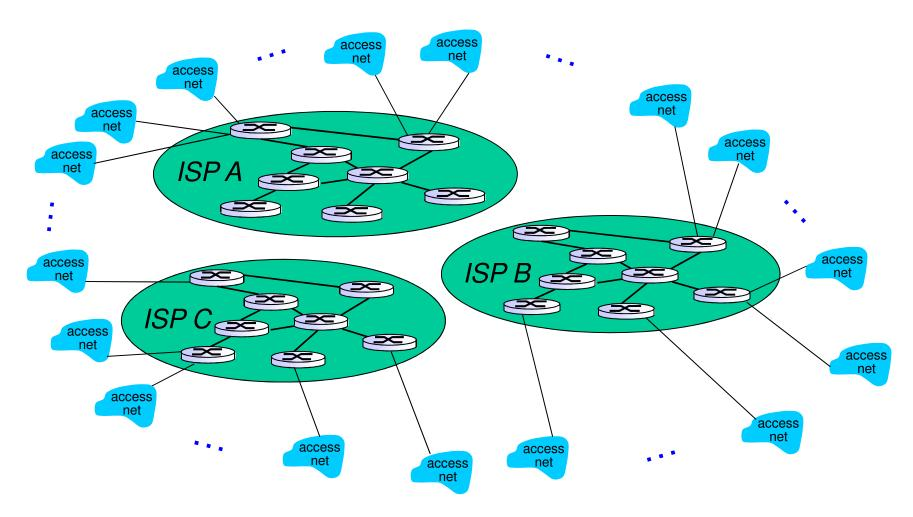
Option: connect each access ISP to every other access ISP?



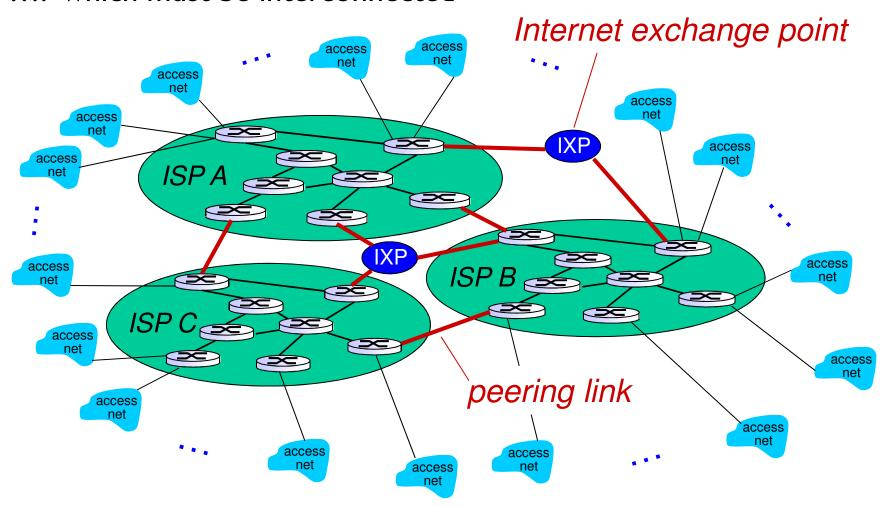
Option: connect each access ISP to a global transit ISP? Customer and provider ISPs have economic agreement.



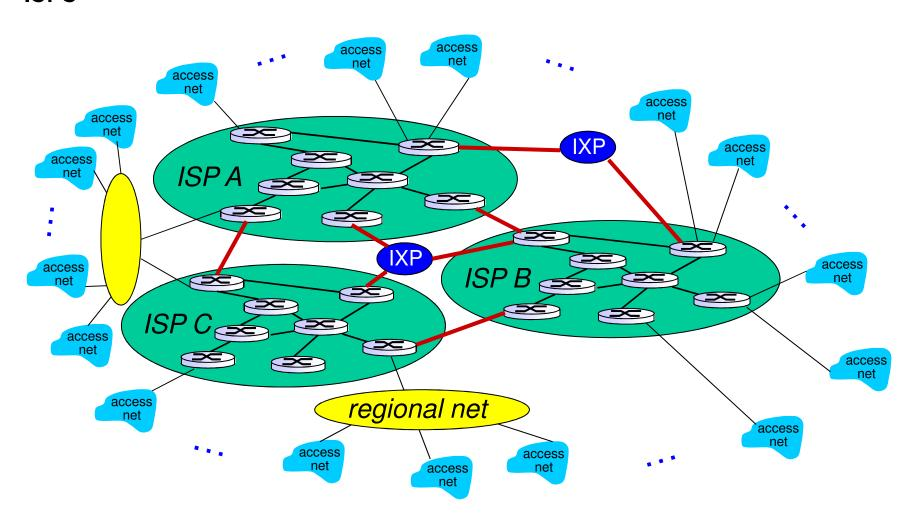
But if one global ISP is viable business, there will be competitors



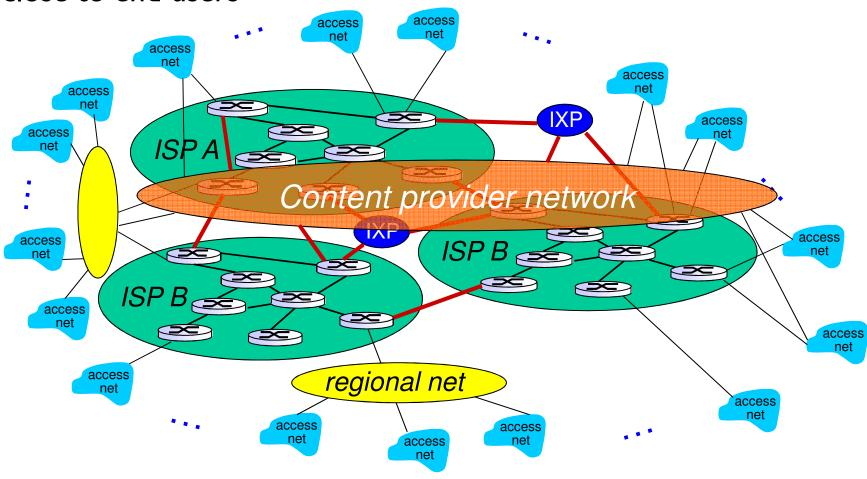
But if one global ISP is viable business, there will be competitors which must be interconnected

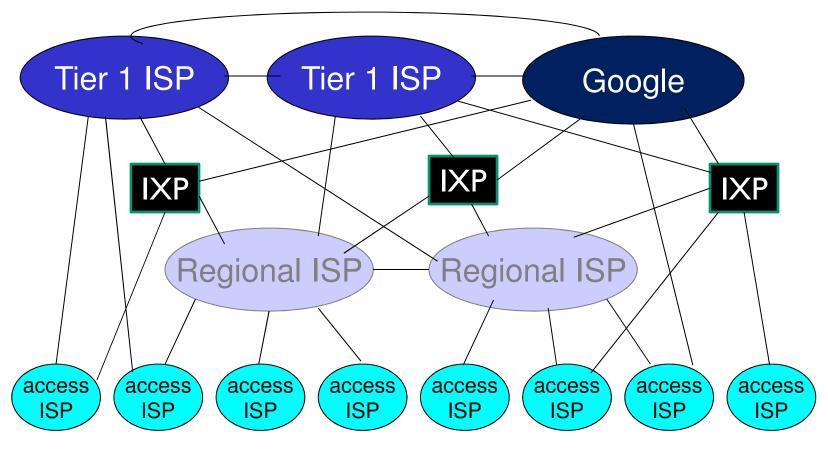


... and regional networks may arise to connect access nets to ISPS



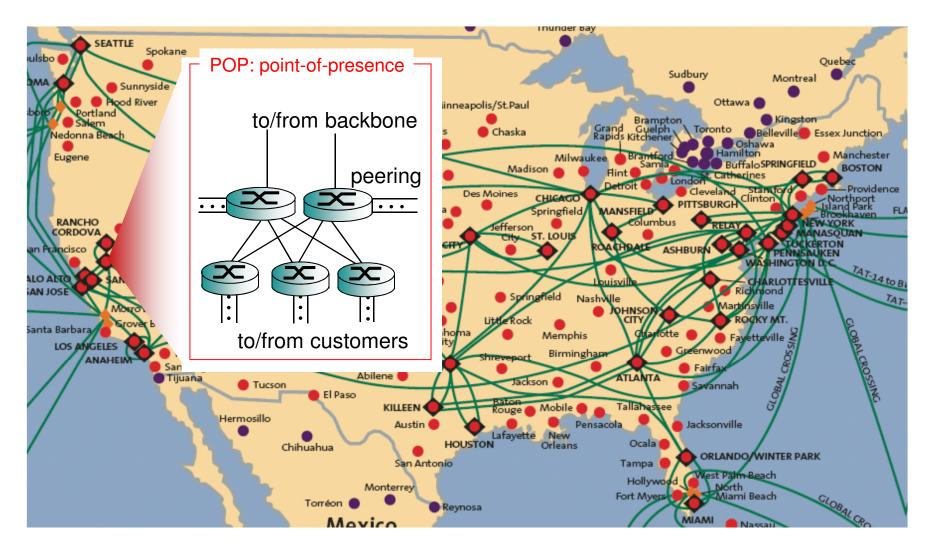
... and content provider networks (e.g., Google, Microsoft, Akamai) may run their own network, to bring services, content close to end users





- at center: small # of well-connected large networks
 - "tier-I" commercial ISPs (e.g., Level 3, Sprint, AT&T, NTT), national & international coverage
 - content provider network (e.g, Google): private network that connects
 it data centers to Internet, often bypassing tier-I, regional ISPs
 Introduction 1-47

Tier-I ISP: e.g., Sprint



Tiers-I ISP: Highest level – Does not go through any other ISPs to route traffic in the Internet backbone

Tiers – II ISP: Still goes through Tier I ISPs to get traffic routed in the Internet backbone, but might peer directly with other ISPs at the same level to bypass the backbone

❖ Tiers – III ISP: Always goes through other ISPs to get traffic routed in the Internet backbone

- Other key concepts
 - Internet Exchange Points
 - Point Of Presence (PoP)

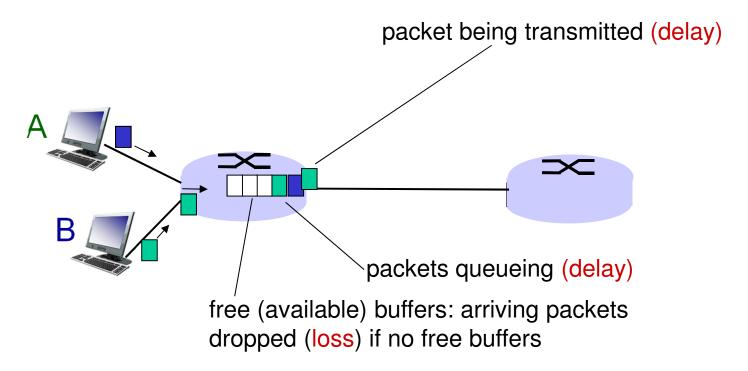
Chapter 1: roadmap

- I.I what is the Internet?
- 1.2 network edge
 - end systems, access networks, links
- 1.3 network core
 - packet switching, circuit switching, network structure
- 1.4 delay, loss, throughput in networks
- 1.5 protocol layers, service models
- 1.6 networks under attack: security
- 1.7 history

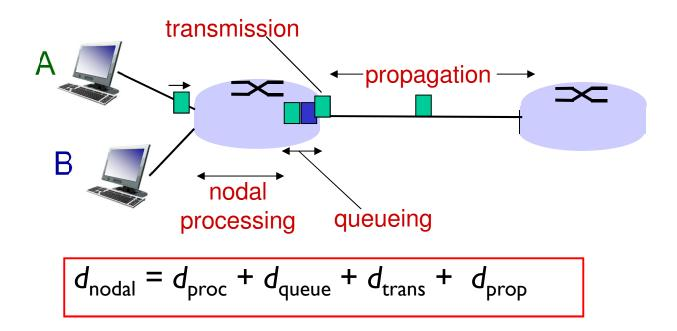
How do loss and delay occur?

packets queue in router buffers

- packet arrival rate to link (temporarily) exceeds output link capacity
- packets queue, wait for turn



Four sources of packet delay



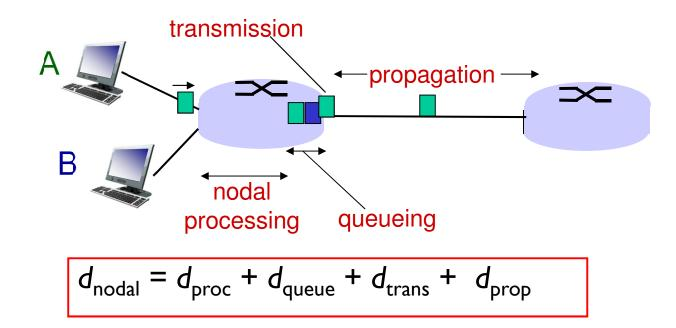
d_{proc} : nodal processing

- check bit errors
- determine output link
- typically < msec

d_{queue}: queueing delay

- time waiting at output link for transmission
- depends on congestion level of router

Four sources of packet delay



d_{trans}: transmission delay:

- L: packet length (bits)
- R: link bandwidth (bps)

$$d_{trans} = L/R$$

$$d_{trans} \text{ and } d_{prop}$$


$$very \text{ different}$$

d_{prop} : propagation delay:

- d: length of physical link
- s: propagation speed in medium (~2×10⁸ m/sec)

^{*} Check out the Java applet for an interactive animation on trans vs. prop delay


Caravan analogy



- cars "propagate" at 100 km/hr
- toll booth takes 12 sec to service car (bit transmission time)
- car~bit; caravan ~ packet
- Q: How long until caravan is lined up before 2nd toll booth?

- time to "push" entire caravan through toll booth onto highway = 12*10 = 120 sec
- time for last car to propagate from 1st to 2nd toll both: 100km/(100km/hr)= 1 hr
- A: 62 minutes

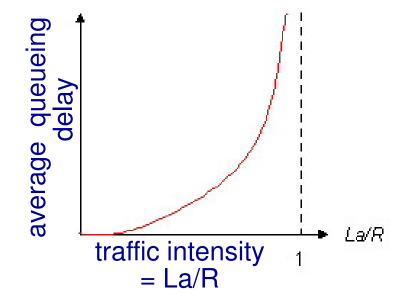
Caravan analogy (more)



- suppose cars now "propagate" at 1000 km/hr
- and suppose toll booth now takes one min to service a car
- Q: Will cars arrive to 2nd booth before all cars serviced at first booth?
 - A: Yes! after 7 min, 1st car arrives at second booth; three cars still at 1st booth.

Queueing delay (revisited)

- R: link bandwidth (bps)
- L: packet length (bits)
- a: average packet arrival rate



- ❖ La/R ~ 0: avg. queueing delay small
- ❖ La/R -> I: avg. queueing delay large
- La/R > I: more "work" arriving than can be serviced, average delay infinite!

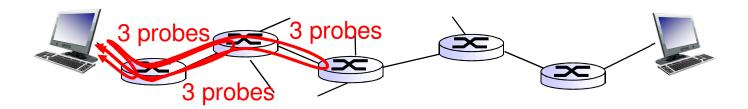
La/R -> 1

 $La/R \sim 0$

^{*} Check out the Java applet for an interactive animation on queuing and loss

"Real" Internet delays and routes

- what do "real" Internet delay & loss look like?
- traceroute program: provides delay measurement from source to router along endend Internet path towards destination. For all i:
 - sends three packets that will reach router i on path towards destination
 - router i will return packets to sender
 - sender times interval between transmission and reply.



"Real" Internet delays, routes

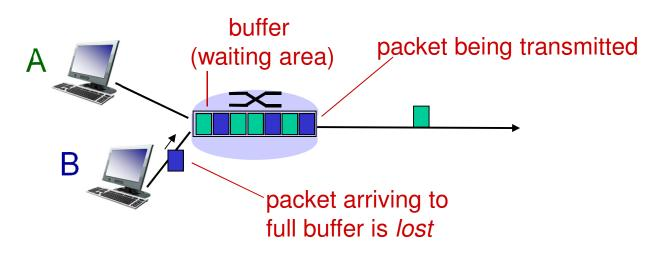
traceroute: gaia.cs.umass.edu to www.eurecom.fr

```
3 delay measurements from
                                              gaia.cs.umass.edu to cs-gw.cs.umass.edu
1 cs-gw (128.119.240.254) 1 ms 1 ms 2 ms
2 border1-rt-fa5-1-0.gw.umass.edu (128.119.3.145) 1 ms 1 ms 2 ms
3 cht-vbns.gw.umass.edu (128.119.3.130) 6 ms 5 ms 5 ms
4 jn1-at1-0-0-19.wor.vbns.net (204.147.132.129) 16 ms 11 ms 13 ms
5 jn1-so7-0-0.wae.vbns.net (204.147.136.136) 21 ms 18 ms 18 ms
6 abilene-vbns.abilene.ucaid.edu (198.32.11.9) 22 ms 18 ms 22 ms
7 nycm-wash.abilene.ucaid.edu (198.32.8.46) 22 ms 22 ms 22 ms
                                                                           trans-oceanic
8 62.40.103.253 (62.40.103.253) 104 ms 109 ms 106 ms -
                                                                            link
9 de2-1.de1.de.geant.net (62.40.96.129) 109 ms 102 ms 104 ms
10 de.fr1.fr.geant.net (62.40.96.50) 113 ms 121 ms 114 ms 11 renater-gw.fr1.fr.geant.net (62.40.103.54) 112 ms 114 ms 112 ms 12 nio-n2.cssi.renater.fr (193.51.206.13) 111 ms 114 ms 116 ms 13 nice.cssi.renater.fr (195.220.98.102) 123 ms 125 ms 124 ms
14 r3t2-nice.cssi.renater.fr (195.220.98.110) 126 ms 126 ms 124 ms
15 eurecom-valbonne.r3t2.ft.net (193.48.50.54) 135 ms 128 ms 133 ms
16 194.214.211.25 (194.214.211.25) 126 ms 128 ms 126 ms
                       means no response (probe lost, router not replying)
19 fantasia.eurecom.fr (193.55.113.142) 132 ms 128 ms 136 ms
```

^{*} Do some traceroutes from exotic countries at www.traceroute.org

Packet loss

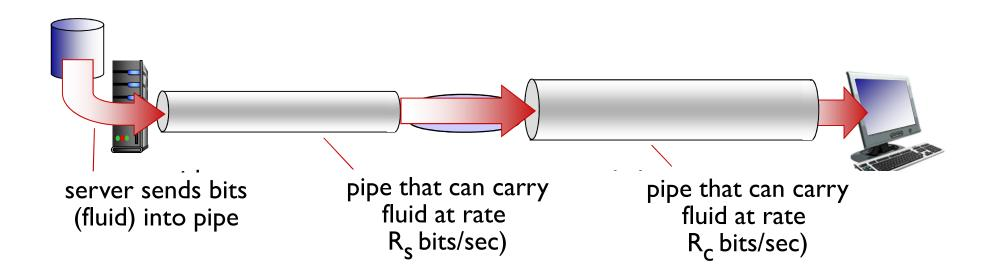
- queue (aka buffer) preceding link in buffer has finite capacity
- packet arriving to full queue dropped (aka lost)
- lost packet may be retransmitted by previous node, by source end system, or not at all



^{*} Check out the Java applet for an interactive animation on queuing and loss

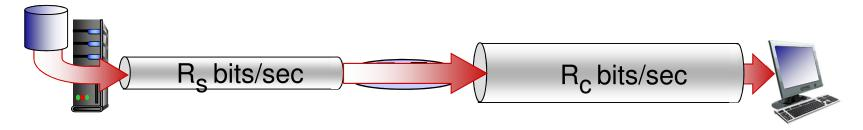
Throughput

- * throughput: rate (bits/time unit) at which bits transferred between sender/receiver
 - instantaneous: rate at given point in time
 - average: rate over longer period of time

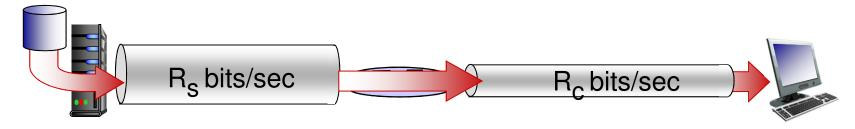


Throughput (more)

 $R_s < R_c$ What is average end-end throughput?



 $R_s > R_c$ What is average end-end throughput?

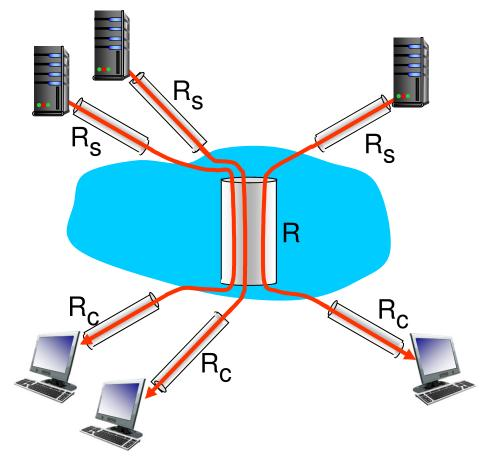


bottleneck link

link on end-end path that constrains end-end throughput

Throughput: Internet scenario

- per-connection endend throughput: min(R_c,R_s,R/10)
- ❖ in practice: R_c or R_s
 is often bottleneck



10 connections (fairly) share backbone bottleneck link R bits/sec

Chapter 1: roadmap

- I.I what is the Internet?
- 1.2 network edge
 - end systems, access networks, links
- 1.3 network core
 - packet switching, circuit switching, network structure
- 1.4 delay, loss, throughput in networks
- 1.5 protocol layers, service models
- 1.6 networks under attack: security
- 1.7 history

Protocol "layers"

Networks are complex, with many "pieces":

- hosts
- routers
- links of various media
- applications
- protocols
- hardware, software

Question:

is there any hope of organizing structure of network?

.... or at least our discussion of networks?

Organization of air travel

ticket (purchase) ticket (complain)

baggage (check) baggage (claim)

gates (load) gates (unload)

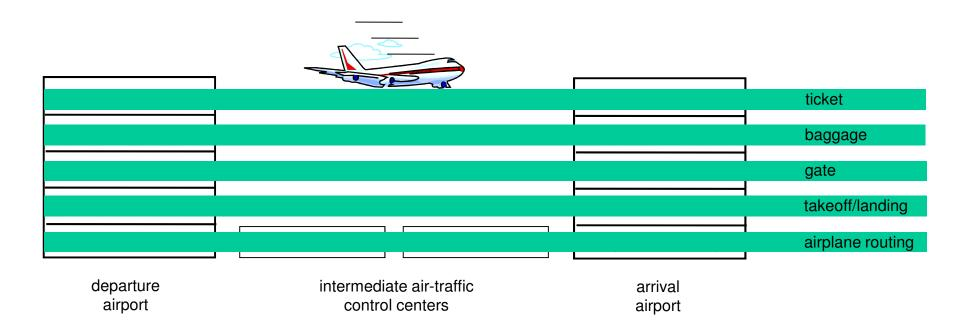
runway takeoff runway landing

airplane routing airplane routing

airplane routing

a series of steps

Layering of airline functionality



layers: each layer implements a service

- via its own internal-layer actions
- relying on services provided by layer below

Why layering?

dealing with complex systems:

- explicit structure allows identification, relationship of complex system's pieces
 - layered reference model for discussion
- modularization eases maintenance, updating of system
 - change of implementation of layer's service transparent to rest of system
 - e.g., change in gate procedure doesn't affect rest of system
- layering considered harmful?

ISO/OSI reference model

- presentation: allow applications to interpret meaning of data, e.g., encryption, compression, machine-specific conventions
- session: synchronization, checkpointing, recovery of data exchange
- Internet stack "missing" these layers!
 - these services, if needed, must be implemented in application
 - needed?

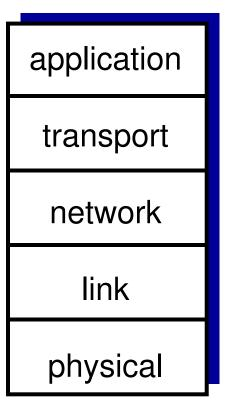
application
presentation
session
transport
network
link
physical

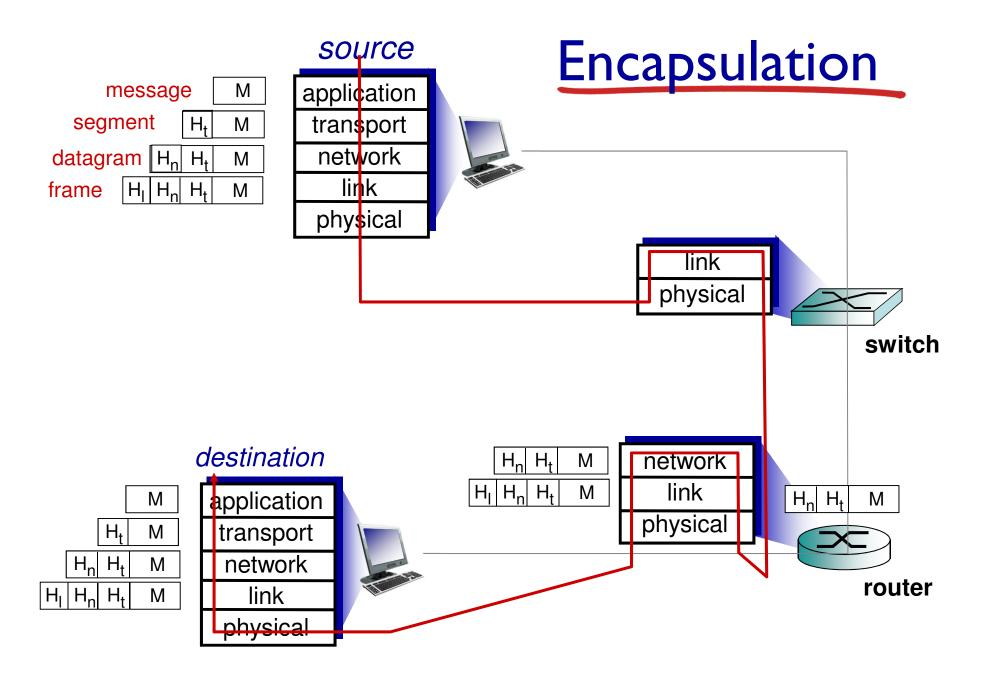
ISO/OSI Reference model

- ISO/OSI Reference model
 - Key issues
 - Bad timing
 - Bad technology
 - Complexity leading to bad implementations

Internet protocol stack

- * application: supporting network applications
 - FTP, SMTP, HTTP
- transport: process-process data transfer
 - TCP, UDP
- network: routing of datagrams from source to destination
 - IP, routing protocols
- link: data transfer between neighboring network elements
 - Ethernet, 802.111 (WiFi), PPP
- * physical: bits "on the wire"





Introduction: summary

covered a "ton" of material!

- Internet overview
- what's a protocol?
- network edge, core, access network
 - packet-switching versus circuit-switching
 - Internet structure
- performance: loss, delay, throughput
- layering, service models

you now have:

- context, overview, "feel" of networking
- more depth, detail to follow!