

Multimedia Sessions



Multimedia Sessions



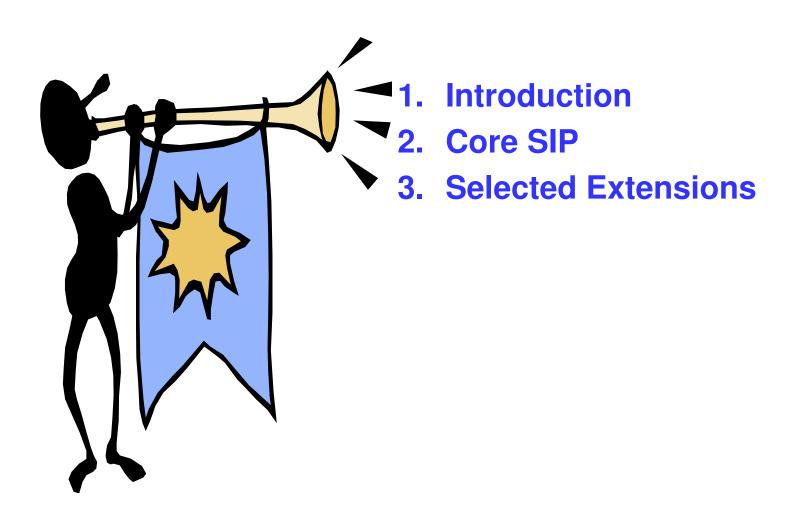
- Session Initiation Protocol (SIP)
- Conferencing Basics
- An advanced conferencing concept: Floor Control



SIP Session Signaling



Outline





Introduction: Signaling vs Media

Signaling:

- Session establishment
- Session tear down
- Changes to the session
- Supplementary services

Media:

Actual communication data: encoded voice stream, video stream,...



Introduction: SIP

Signaling Protocols:

SIP and H.323

Media transport protocol:

- RTP

Why SIP?

SIP: Prime signaling system because adopted by all key next generation networks:

- **3GPP**
- 3GPP2
- PacketCable:




SIP: Introduction

A set of IETF specifications including:

- SIP core signalling:
 - RFC 2543, March 1999
 - RFC 3261, June 2002 (Obsoletes RFC 2543)
- SIP extensions (e.g. RFC 3265, June 2002 Event notification)
 - May have nothing to do with signalling
- IMS related extensions.
- Used in conjunction with other IETF protocols
 - QOS related protocol (e.g. RSVP)
 - Media transportation related protocol (e.g. RTP RFC 1889)
 - Others (e.g. SDP RFC 2327)



Session Initiation Protocol (SIP) - Core



- 1. Introduction
- 2. Functional entities
- 3. Messages
- 4. SDP
- 5. Examples



SIP: Introduction

SIP core Signaling

- A signalling protocol for the establishment, modification and tear down of multimedia sessions
- Based on HTTP

A few key features

- Text based protocol
- Client/server protocol (request/response protocol)



SIP: The Request

Request messages

- Methods for setting up and changing sessions
 - . INVITE
 - . ACK
 - . CANCEL
 - . BYE
- Others
 - . REGISTER (Registration of contact information)
 - . OPTIONS (Querying servers about their capabilities)



SIP: The Response

Response message

- Provisional
- Final

Examples of status code

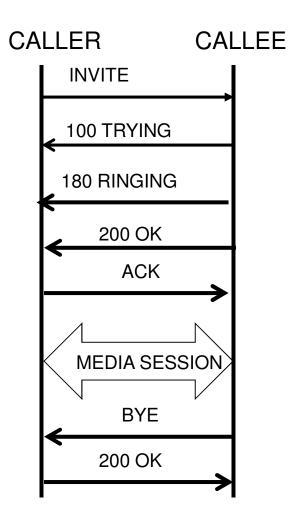
1xx: Provisional

2xx: Success

6xx: Global failure



SIP: A basic peer to peer call scenario





SIP: The functional entities

User agents

- End points, can act as both user agent client and as user agent server
 - User Agent Client: Create new SIP requests
 - User Agent Server: Generate responses to SIP requests

Proxy servers

- Application level routers

Redirect servers

- Redirect clients to alternate servers

Registrars

- Keep tracks of users



SIP: The functional entities

State-full proxy

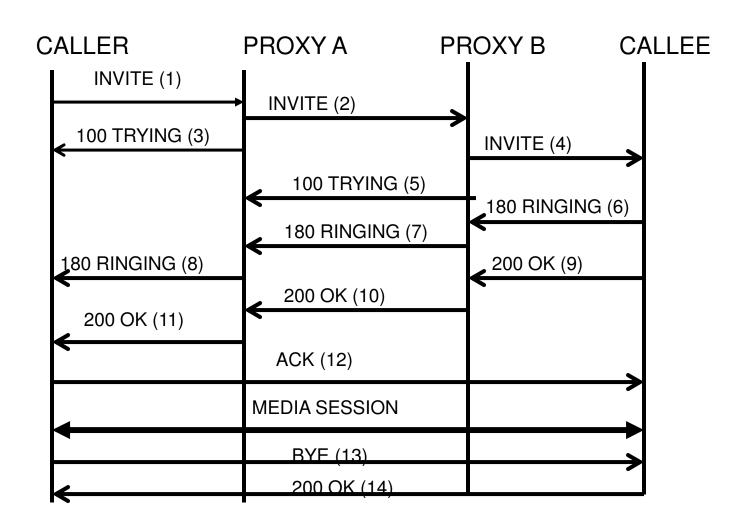
- Keep track of all transactions between the initiation and the end of a transaction
- Transactions:
 - Requests sent by a client along with all the responses sent back by the server to the client

Stateless proxy

- Fire and forget



SIP: A call scenario





SIP: The messages

Generic structure

- Start-line
- Header field(s)
- Optional message body

Request message

- Request line as start line
 - . Method name
 - . Request URI
 - . Protocol version

Response message

- Status line as start line
 - . Protocol version
 - . Status code
 - . Reason phrase (Textual description of the code)



SIP: Examples of messages from the RFC

An example of an INVITE

INVITE sip:bob@biloxi.com SIP/2.0

Via: SIP/2.0/UDP

pc33.atlanta.com;branch=z9hG4bK776asdhds

Max-Forwards: 70

To: Bob <sip:bob@biloxi.com>

From: Alice <sip:alice@atlanta.com>;tag=1928301774

Call-ID: a84b4c76e66710@pc33.atlanta.com

CSeq: 314159 INVITE

Contact: <sip:alice@pc33.atlanta.com>

Content-Type: application/sdp

Content-Length: 142



SIP: Examples of messages from the RFC

```
An example of RESPONSE to the OPTIONS request
SIP/2.0 200 OK
   Via: SIP/2.0/UDP
 pc33.atlanta.com;branch=z9hG4bKhjhs8ass877
   ;received=192.0.2.4
   To: <sip:carol@chicago.com>;tag=93810874
   From: Alice <sip:alice@atlanta.com>;tag=1928301774
   Call-ID: a84b4c76e66710
   CSeq: 63104 OPTIONS
   Contact: <sip:carol@chicago.com>
   Contact: <mailto:carol@chicago.com>
   Allow: INVITE, ACK, CANCEL, OPTIONS, BYE
   Accept: application/sdp
   Accept-Encoding: gzip
   Accept-Language: en
   Supported: foo
   Content-Type: application/sdp
```



SDP

Session Description Protocol

- Convey the information necessary to allow a party to join a multimedia session

Session related information

Media related information

- Text based protocol
- No specified transport
 - Messages are embedded in the messages of the protocol used for the session
 - Session Announcement Protocol (SAP)
 - Session Initiation Protocol (SIP)



SDP

Session Description Protocol Use with SIP

- Negotiation follows offer / response model
- Message put in the body of pertinent SIP messages
 INVITE Request / response
 OPTIONS Request / response



SDP

Session Description Protocol

```
- <Type> = <Value>
```

- Some examples

Session related

v= (protocol version)

s= (Session name)

Media related

m= (media name and transport address)

b= (bandwidth information)

a=orient:portrait




SDP: Examples of messages from the RFC ...

```
Session Description Protocol
   An example from the RFC ...
   V=0
    o=mhandley 2890844526 2890842807 IN IP4 126.16.64.4
    s=SDP Seminar
    i=A Seminar on the session description protocol
    u=http://www.cs.ucl.ac.uk/staff/M.Handley/sdp.03.ps
    e=mjh@isi.edu (Mark Handley)
    c=IN IP4 224 2 17 12/127
    t=2873397496 2873404696
    a=recvonly
    m=audio 49170 RTP/AVP 0
    m=video 51372 RTP/AVP 31
    m=application 32416 udp wb
```



SIP – Selected Extensions



- 1. Event framework
- 2. INFO method

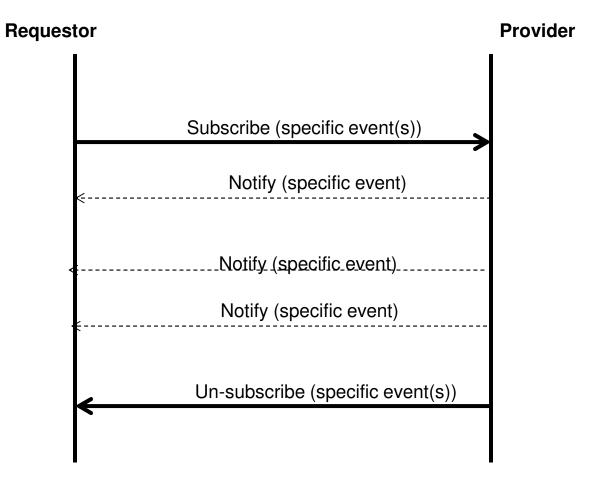


Motivation

- Necessity for a node to be asynchronously notified of happening
 (s) in other nodes
 - Busy / not busy (SIP phones)
 - A client A can call again a client B when notified that B is now not busy
 - On-line / Off-line
 - Buddy list



Conceptual framework





The SIP Event Notification Framework

- Terminology
 - Event package:
 - Events a node can report
 - Not part of the framework Part of other RFCs
 - Subscriber
 - Notifier
- New Messages
 - Subscribe
 - Need to be refreshed
 - Used as well for un-subscribing (expiry value put to zero)
 - Notify



The SIP Event Notification Framework

- More on the methods
 - New headers
 - Event
 - Allow-Events
 - Subscription state



An example of use: REFER Method

- Recipient should contact a third party using the URI provided in the CONTACT field
 - Call transfer
 - Third party call control
- Handled as Subscribe / notify
 - REFER request is considered an implicit subscription to REFER event
 - Refer-TO: URI to be contacted
 - Expiry determined by recipient and communicated to sender in the first NOTIFY
 - Recipient needs to inform sender of the success / failure in contacting the third party



Another example of use: Presence

- Dissemination/consumption of presence information (e.g. on/off, willingness to communicate, device capabilities, preferences)
 - Numerous applications
 - Multiparty sessions initiated when a quorum is on-line
 - News adapted to device capabilities
- Several standards including SIMPLE (SIP based)
 - Handled as Subscribe / notify in SIMPLE
 - Watchers / presentities
 - Explicit subscriptions
 - Explicit notifications



INFO Method

Allow the exchange of non signalling related information during a SIP dialog

- Semantic defined at application level
- Mid-call signalling information
 - DTMF digits with SIP phones
- Info carried as
 - Headers and/or
 - Message body



References

Core SIP

- SIP core signalling:
- H. Schulzrinne, an J. Rosenberg, SIP: Internet Centric Signaling, IEEE Communications Magazine, October 2000
- RFC 3261, June 2002 (Obsoletes RFC 2543)
- RFC 2327 (SDP)

SIP extensions

No overview paper

- RFC 3265, 3515 (Event framework)
- RFC 2976 (INFO Method)



Conferencing



Basics



- Introduction
- Signaling Protocols
- Media control protocols

Part I: Introduction, signalling and media control protocols

- Introduction
 - □ What is multiparty multimedia session
 - □ Technical components
- Signaling protocols
 - □ SIP
- Media control protocols
 - ☐ SIP based protocols

Introduction □ What is multiparty multimedia session ☐ How to implement □ Protocols involved □ Classifications

Multiparty multimedia session

- The conversational exchange of multimedia content between several parties
 - □ About multimedia
 - Audio, video, data, messaging







- □ About participants
 - Any one who wants to participates the conference







How – thinking from a real life case

■ When organizing a conference or a meeting, what to do?

Deciding topics, participants, time, agenda and booking a conf room

Inviting participants and getting their confirmation to attend

Starting the conference: let people seat down in the room and prepare the projector, microphone, player

During a conference:

-- talking, discussing; presenting, playing a video to everybody, translating

-- being a chair and deciding who can talk next





Media control

Media handling

Floor control

How – technical components

Signaling

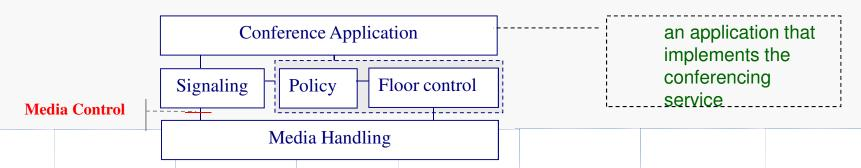
- ☐ Session establishment, modification and termination
- □ Capability negotiation

Media

- ☐ Media handling: media transmission, mixing, trans-coding
- Media control: stands when there is a separation of signaling and media mixing entities

Conference control

- ☐ Conference policy: conference arrangement, admission control, participant management, voting
- ☐ Floor control: allows users of share resources such as video and audio without access conflicts.



Protocols involved

Signaling

☐ H.323, SIP (Session Initiation Protocol)

Media

- Media control: Megaco (Media Gateway Control protocol), SIP based media control – NetAnn/SIP MSCML (Media Server Control Markup Language), SIP media control channel framework
- ☐ Media transport: RTP/RTCP, SRTP

Conference control

- □ Policy control: CPCP (conference policy control protocol), XCAP
- ☐ Floor control: BFCP (Binary Floor Control Protocol), TBCP (Talk Burst Control Protocol)
 - Floor server control: FSCML (Floor Server Control Markup Language)

Classifications

- Open/close
- Pre-arranged/ad hoc
- With/without sub-conferencing (i.e. sidebar)
- With/without floor control
- Topology: centralized, distributed, hybrid

Signaling protocols

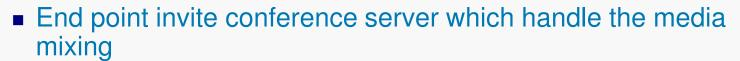
□ IETF: SIP

- Conferencing models
- Scenarios

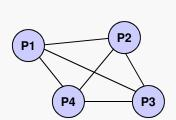


SIP conferencing models

- Tightly coupled conference
 - □ Dial-In Conference



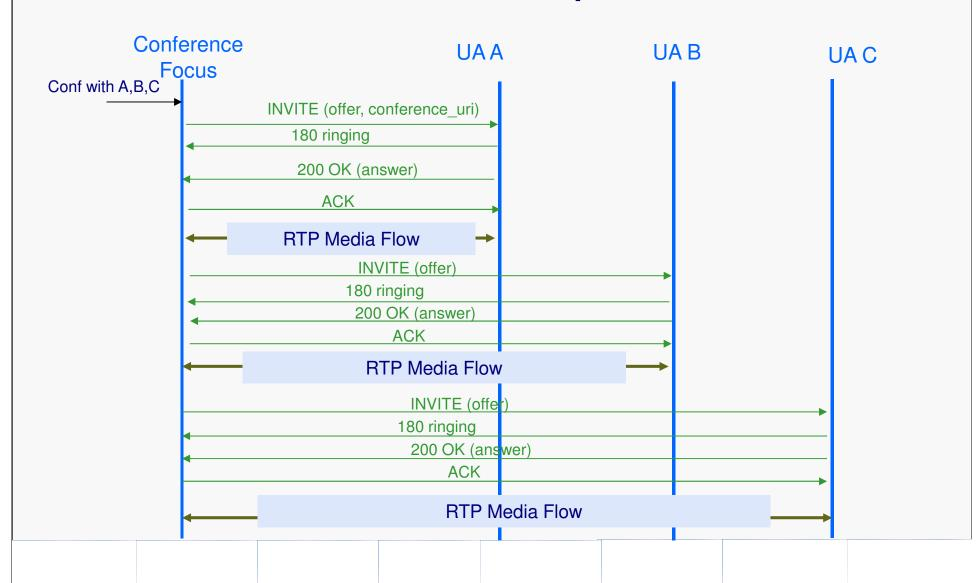
- □ Dial-Out Conference
 - Server invite all the parties into a conference
- □ Ad-hoc Centralized Conference
 - Two party setup conference directly, other party added through a conference server
- Loosely coupled
 - □ central signaling with multicast media
- Fully distributed



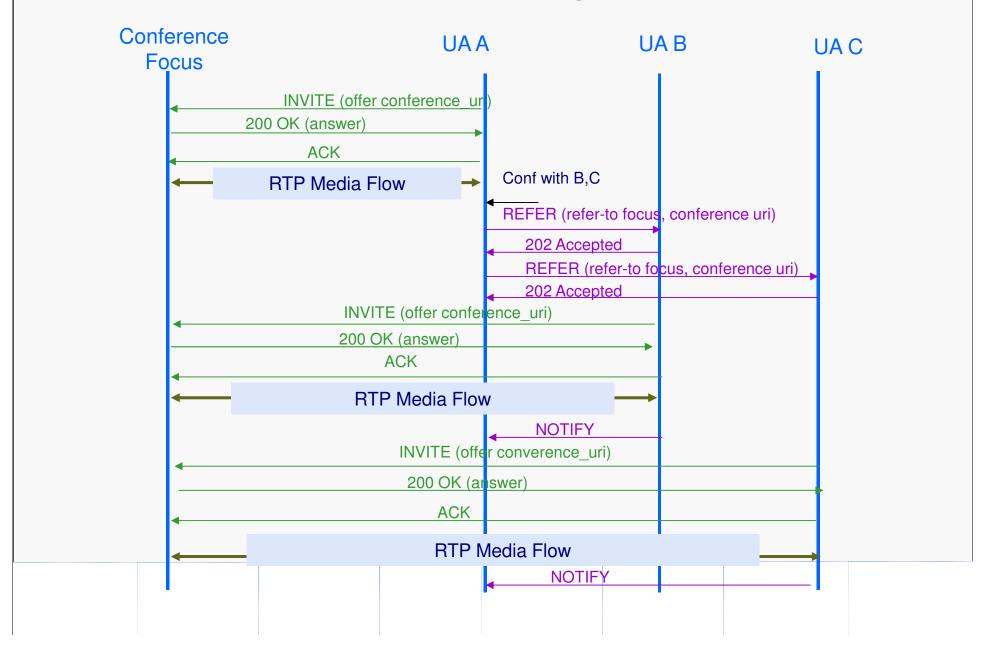
P3

Focus

SIP conference example – dial out



SIP conference example – dial in



- Media control protocols
 - □ SIP Based Media Control
 - MSCML
 - SIP media control channel framework



SIP based media control protocols □MSCML (RFC 5022)

What is MSCML

- Defined initially by RFC 4722, replaced by RFC 5022
- provides services to users at an application level, services specified in user part of SIP Request URI, control between AS and MS
- Provide IVR and advanced conference service, as well as fax
- Command oriented, request/response protocol

Basic concept

There are three type of MSCML message, request, response, notification

```
<?xml version="1.0" encoding="utf-8"?>
  <MediaServerControl version="1.0">
    <response>
    ... response body ...
  </response>
  </MediaServerControl>
```

- MSCML messages are located in the body of SIP Request messages. Each SIP request can only embed on MSCML message
 - ☐ SIP request messages: INVITE, INFO
 - □ 'conf' and 'ivr' in SIP request URI specify the message type

MSCML main commands

- Main requests
 - □ Conference related
 - <configure_conf>
 - <configure_leg>
 - <configure_team>
 - □ IVR related
 - <play>
 - <ple><ple>playcollect>
 - prompt>
 - <ple><ple>playrecord>
 - <stop>
 - ☐ Event/signal (within a dialog)
 - <subscribe>
 - <notification>
 - <signal>

Response

- □ ID: optional
- □ Request Type: e.g. <play>
- □ Code: 2XX, 4XX, 5XX
- □ Text: human readable

MSCML conference management

- Configure_conference is mandatory: creating a control leg for conference
- Configure_leg is a control leg for a dialog. It can configure the dialog's media mode

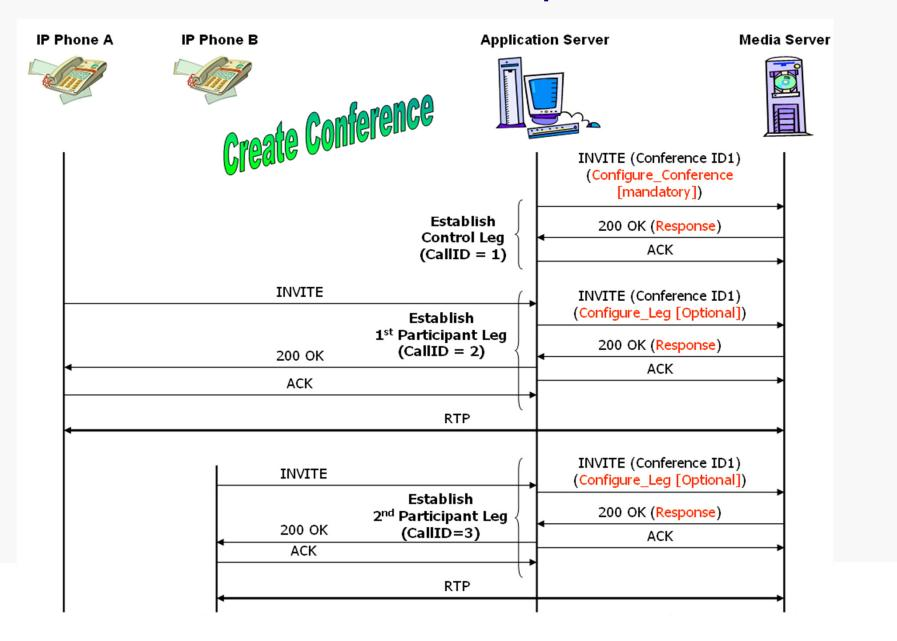
- Can play a prompt to a conference or to a specific leg
- Conference terminates by sending a BYE to conference control leg
- BYE to a leg will just remove a participant

```
<?xml version="1.0" encoding="utf-8"?>
  <MediaServerControl version="1.0">
    <request>
        <configure_conference reservedtalkers="120"
        reserveconfmedia="yes"/>
        </request>
    </MediaServerControl>
```

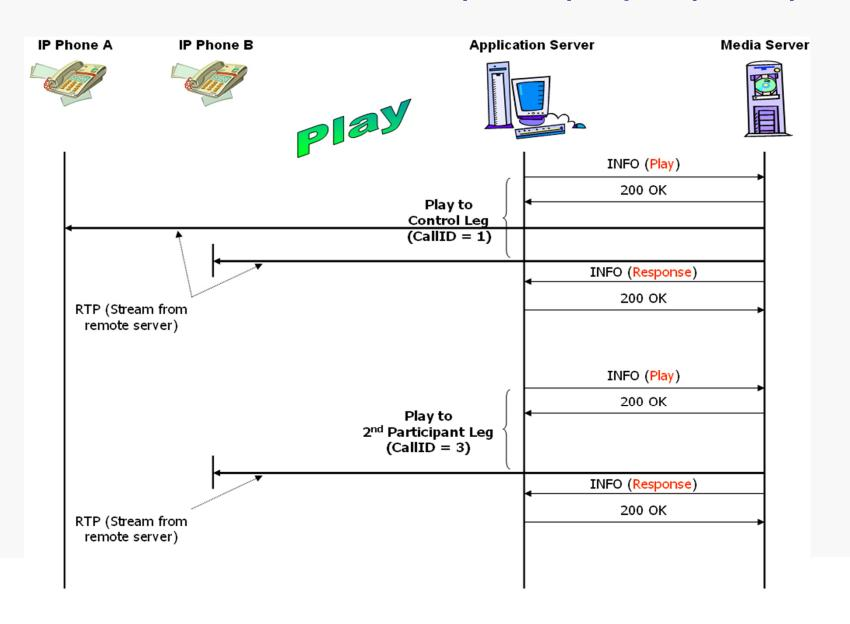
```
<?xml version="1.0" encoding="utf-8"?>
  <MediaServerControl version="1.0">
    <request>
        <configure_leg mixmode="mute"/>
        </request>
    </MediaServerControl>
```

```
<?xml version="1.0" encoding="utf-8"?>
  <MediaServerControl version="1.0">
    <request>
        <play>
        <prompt>
            <audio</pre>
url="http://prompts.example.net/en_US/welcome.au"/>
        </prompt>
        </play>
    </request>
    </MediaServerControl>
```

MSCML conference example – Create



MSCML conference example – play a prompt



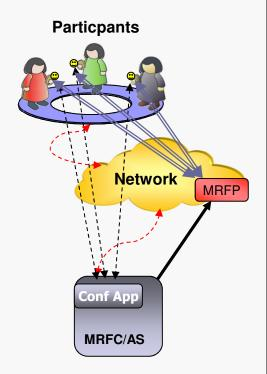
Questions



Part-II

Multiparty multimedia session

- Is the conversational exchange of multimedia content among several parties.
- It has 3 main building blocks:
 - □ Signaling
 - H.323, SIP
 - Media control and handling
 - Megaco/H.248, NetAnn/SIP-MSCML
 - RTP
 - □ Conference control
 - Policy control: CPCP (conference policy control protocol), XCAP
 - Floor control



An Advanced Concept: Floor Control



Definition

Architecture

Protocols

Definition

Floor control: a mechanism that enables the management of the joint or exclusive access to the shared resources inside a conference

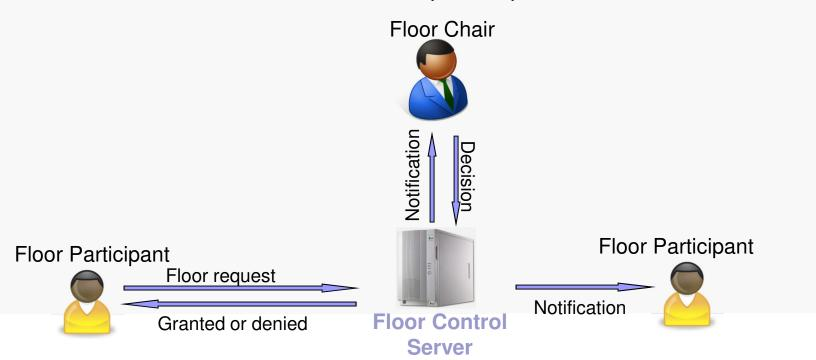
.e.g. audio/video channels, slide bar presentation

Floor: "A temporary permission to access or manipulate a specific shared resource or set of resources".



Architecture

- Three entities are involved in floor control:
 - Floor participant
 - Floor chair
 - Floor Control Server (FCS)



Architecture

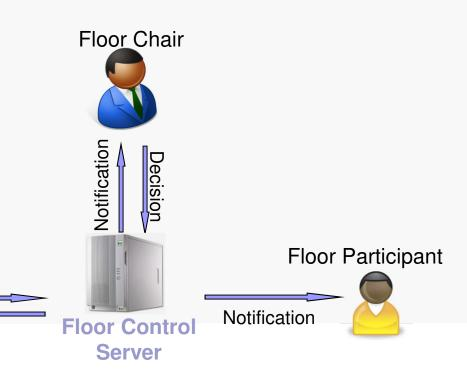
Floor Participant

Two main algorithms

Floor request

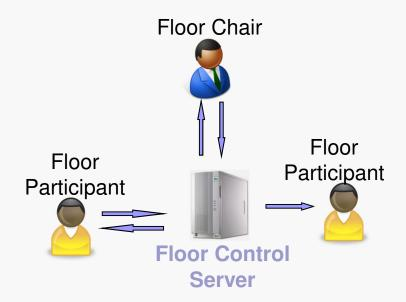
Granted or denied

- First come First Serve (FCFS)
- Chair moderated



Protocols

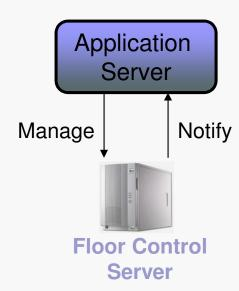
Establish floor control connections between the different entities



Coordinate access to shared resources

3. Control the FCS

- □ Create/terminate floor
- ☐ Add participant/resource to floor
- □ Remove participant/resource from floor



Protocols

- Establish floor control connections between the different entities
 - ☐ SIP/SDP (RFC 4583, RFC 5239)
- Coordinate access to shared resources
 - ☐ Binary Floor Control Protocol (BFCP)
 - ☐ Talk Burst Control Protocol (TBCP)
- Control the FCS
 - □ Megaco/H.248
 - ☐ SIP Floor Server Control Markup Language (SIP-FSCML)

Establish floor control connections between the different entities

Examples of an offer sent by a conference server to a client

```
m=application 50000 TCP/TLS/BFCP *
a=setup:passive
a=connection:new
a=fingerprint:SHA-1 \
  4A:AD:B9:B1:3F:82:18:3B:54:02:12:DF:3E:5D:49:6B:19:E5:7C:AB
a=floorctrl:s-only
a=confid:4321
a=userid:1234
a=floorid:1 m-stream:10
a=floorid:2 m-stream:11
m=audio 50002 RTP/AVP 0
a=label:10
m=video 50004 RTP/AVP 31
a=label:11
```

Establish floor control connections between the different entities

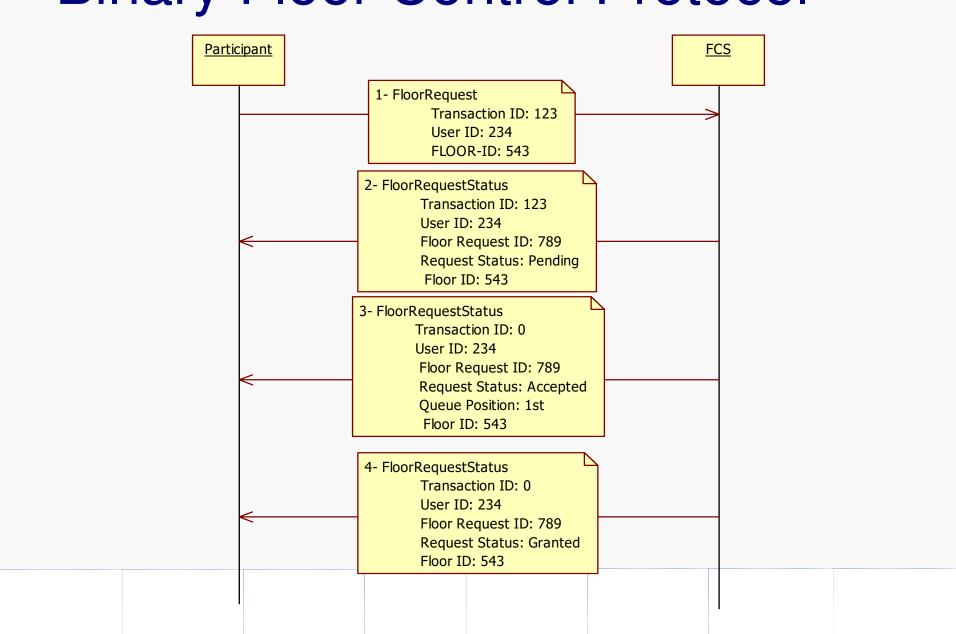
Examples of an answer returned by the client

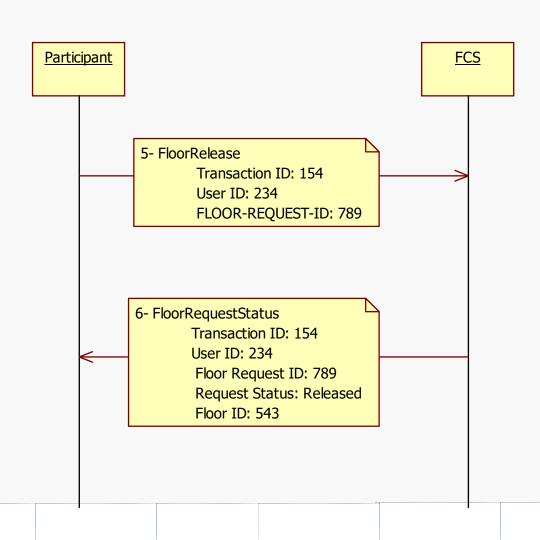
```
m=application 9 TCP/TLS/BFCP *
a=setup:active
a=connection:new
a=fingerprint:SHA-1 \
3D:B4:7B:E3:CC:FC:0D:1B:5D:31:33:9E:48:9B:67:FE:68:40
:E8:21
a=floorctrl:c-only
m=audio 55000 RTP/AVP 0
m=video 55002 RTP/AVP 31
```

Coordinate access to shared resources

- Binary Floor Control Protocol (BFCP)
 - ☐ Standardized in RFC 4582
 - □ Negotiation of BFCP connections within SIP/SDP
 - Standardized in RFC 4583
 - Advantages
 - Fast (binary encoded)
 - Secure
 - Reliable (over TCP)
 - Provides all the floor control functionalities

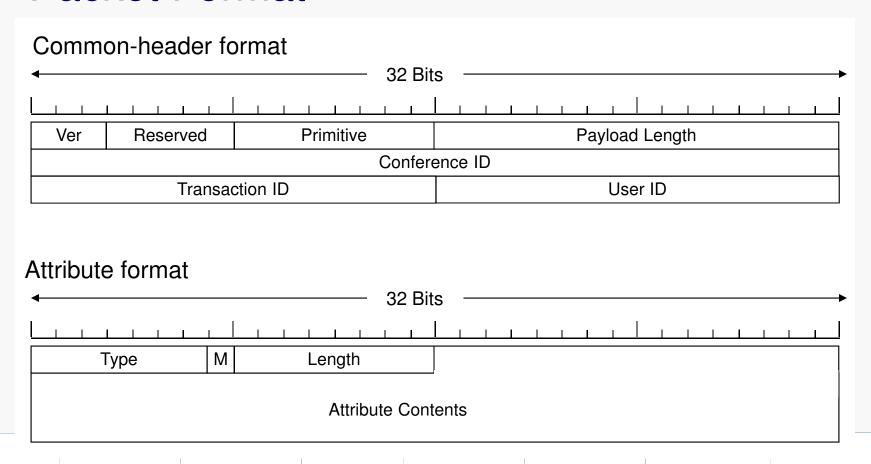
- Protocol operations and messages/primitives
 - Participant operations
 - Request a floor (FloorRequest)
 - Cancel a floor request (FloorRelease)
 - Release a Floor (FloorRelease)
 - □ Chair operations
 - Grant a floor (ChairAction)
 - Deny a floor (ChairAction)
 - Revoke a floor (ChairAction)
 - □ Participant/Chair
 - Requesting Information about Floors (FloorQuery)
 - Requesting Information about Floor Requests (FloorRequestQuery)
 - Requesting Information about a User (UserQuery)
 - Obtaining the Capabilities of a Floor Control Server (Hello)
 - □ FCS operations
 - Handles the participant and chair requests (FloorRequestStatus, FloorStatus, UserStatus, ChairActionAck, HelloAck, Error)





- Packet Format
 - □ BFCP messages
 - Consist of a common header followed by a set of attributes.
 - Use a TLV (Type-Length-Value) binary encoding
 - Floor participants, media participants, and floor chairs are identified by 16-bit user identifiers.
 - BFCP supports nested attributes (i.e., attributes that contain attributes).
 - Referred to as grouped attributes.

Packet Format



Primitives

Value	Primitive	Direction
1	FloorRequest	P -> S
2	FloorRelease	P -> S
3	FloorRequestQuery	P -> S ; Ch -> S
4	FloorRequestStatus	P <- S ; Ch <- S
5	UserQuery	P -> S ; Ch -> S
6	UserStatus	P <- S ; Ch <- S
7	FloorQuery	P -> S ; Ch -> S
8	FloorStatus	P <- S ; Ch <- S
9	ChairAction	Ch -> S
10	ChairActionAck	Ch <- S
11	Hello	P -> S ; Ch -> S
12	HelloAck	P <- S ; Ch <- S
13	Error	P <- S ; Ch <- S

S: Floor Control Server P: Floor Participant Ch: Floor Chair

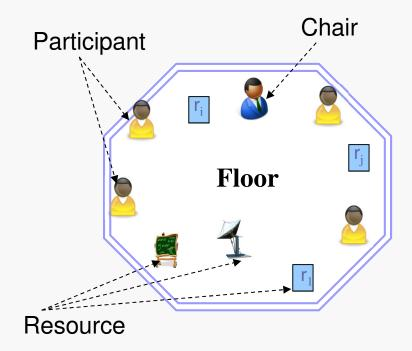
Talk Burst Control Protocol

- TBCP
 - ☐ Defined by the OMA (Open Mobile Alliance)
 - ☐ Uses the application extension features of RTCP (RTP Control Protocol) in order to invoke floor control within the POC (Push to talk Over Cellular) environment.
- Typical TBCP messages include:
 - □ Talk Burst Granted
 - □ Talk Burst Request Message
 - ☐ Talk Burst Deny Message
 - ☐ Talk Burst Release Message
 - □ Talk Burst Taken
 - □ Talk Burst Idle
 - □ Talk Burst Revoke
- Advantages
 - □ Fast
 - □ Secure
- Disadvantages
 - Only provides basic floor control functionalities (e.g. no chair supported).

Control the FCS

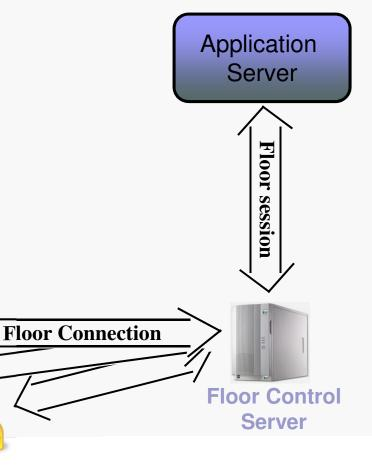
- SIP-FSCML is a non-standard alternative to H.248
 - □ Less complex
 - □ Easy to understand and use by SIP application developers.
- It follows SIP and XML paradigms.
- It enables a peer-to-peer communication model between the AS and the FCS.
 - ☐ This allows the FCS to be simultaneously used by multiple ASs.

- Conceptual view
 - □ Floor
 - □ Floor Connection
 - □ Floor Session



Participant

- Conceptual view
 - □ Floor
 - □ Floor Connection
 - □ Floor Session



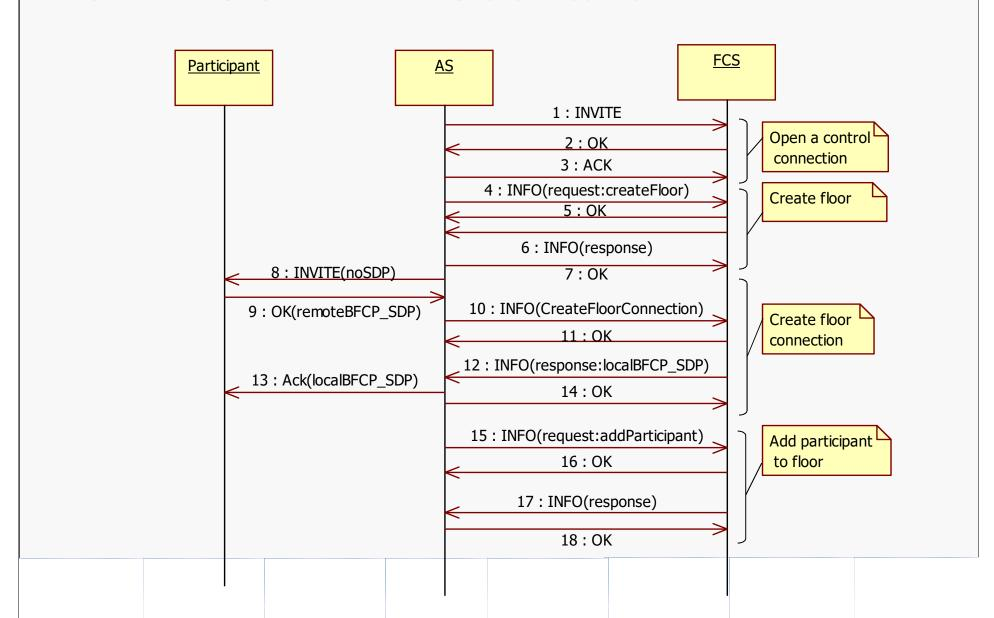
- The control session between the application and the FCS is opened through a SIP INVITE message.
- FSCML requests to the FCS are carried in SIP INFO messages
 - ☐ Each INFO message includes a single FSCML body
 - ☐ An FSCML body can carry any number of FSCML requests
- SIP-FSCML responses are transported in a separate INFO message
- SIP-FSCML Is a request-response protocol; with only final responses
- SIP-FSCML relies on SIP subscribe/notify mechanism, to allow applications subscribe to floor control related events

- SIP-FSCML operations
 - □ Open/close control connection
 - □ Create floor
 - □ Create floor Connection
 - □ Add/remove floor to/from a conference
 - □ Set/update Chair for a floor
 - □ Add/remove floor participant(s)
 - ☐ Set floor algorithm
 - □ add/remove media to/from a floor
 - □ Set maximum floor holders
 - □ Set maximum floor holding time

Example of FSCML body

```
<FloorServerControl>
 <conferenceid>the conference ID</conferenceid>
 <request type=" CreateFloor">
   <floorid>the floor ID</floorid> (mandatory)
   <algorithm>the floor control algorithm</algorithm> (mandatory)
   <maxholders>max number of floor holders </maxholders>(optional default=1)
   <maxholdingtime>max time (in seconds) a participant can hold a floor, in case someone else
                     asked for it
                                      </maxholdingtime>(optional, default 0=unlimited)
</request>
<reguest type="SetChair">
  <floorid>floor whose chair should be set</floorid> (mandatory)
   <chairid>the chair ID</chairid>
</request>
<request type=" AddParticipant">
  <floorid>id of the floor to which to add</floorid> (mandatory)
  <participantid>the participant ID/ participantid > (mandatory)
</request>
</ FloorServerControl>
```

SIP FSCML- A Scenario



Questions

